

NOTES

- 1.) THE CONTRACTOR IS RESPONSIBLE FOR REPAIRING ANY EXISTING UTILITIES, STRUCTURES, SIDEWALK, CURB, LAWN, PAVEMENT, ETC. DAMAGED THROUGH CONSTRUCTION ACTIVITIES AT THEIR OWN EXPENSE. REPAIRS MUST BE MADE IN ACCORDANCE WITH THE CITY OF MADISON STANDARD SPECIFICATIONS FOR PUBLIC WORKS CONSTRUCTION.
- 2.) ALL WORK SHALL BE CONSTRUCTED IN ACCORDANCE WITH THE CITY OF MADISON STANDARD SPECIFICATIONS FOR PUBLIC WORKS CONSTRUCTION AND SPECIAL PROVISIONS.

City of Madison Department of Public Works PARKS DIVISION

City-County Building, Suite 104 210 Martin Luther King, Jr. Blvd. PO Box 2987 Madison, WI 53701-2987



PROJECT:

ESTHER BEACH PARK SHELTER

ESTHER BEACH PARK 2802 WAUNONA WAY MADISON, WI 53713

Although every effort has been made in preparing these plans and checking them for accuracy, the contractor and subcontractors must check all details and dimensions of their trade and be responsible for the same.

Drawn by: SL	04-15-20
Advertised by: JZ	07-15-20

SHEET TITLE:

ITEM

UTILITY SCHEDULE

SHEET NUMBER:

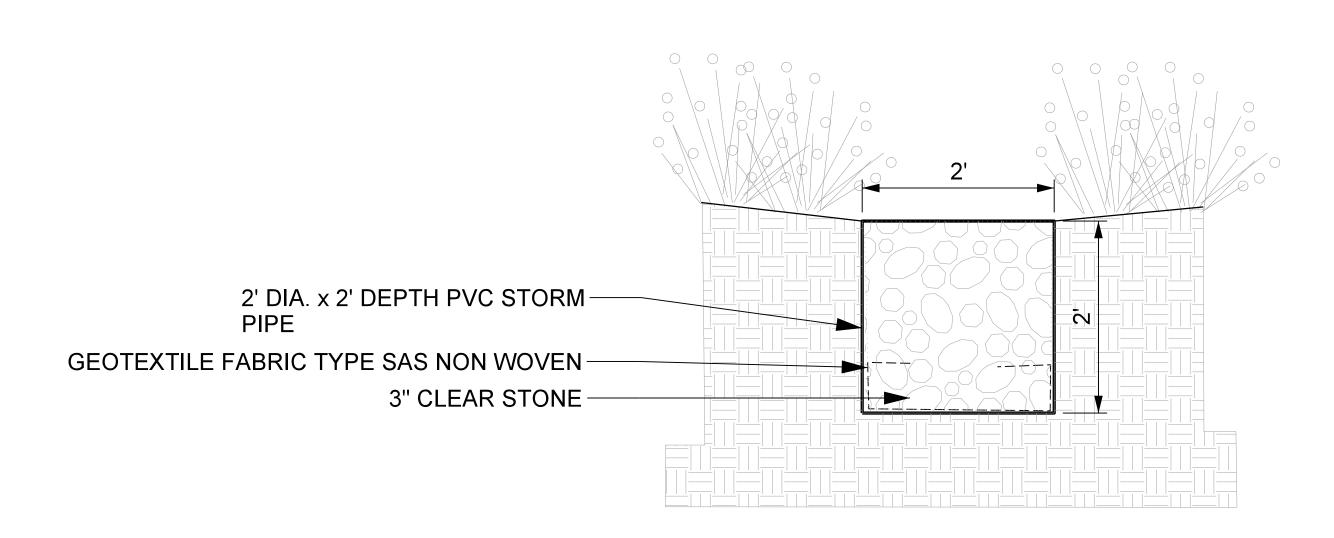
C5.1

STORM SEWER SCHEDULE **PIPES** STRUCTURES TYPE TOP OF PIPE FROM TO PLAN PIPE DISCH. SLOPE PIPE TYPE STRUC. ELEVATION INVERT DEPTH (FT) NOTES INLET CASTING LGTH (FT) LGTH (FT) SIZE NO. (DNSTM) (UPSTM) E.I. (%) E.I. 851.3 0.62% PVC **CLEANOUT** 848.65 CAST IRON SOLID GRATE OUTLET S-5 2.65 P-4 24.00 848.5 848.65 24 **CLEANOUT** 852.81 848.90 3.91 CAST IRON SOLID GRATE S-5 S-6 0.56% PVC 45 P-5 848.65 848.90 PVC 2.20 849.10 0.74% 8" **HINLET** 851.30 849.10 R-1878-B7G S-6 S-7 848.90 P-6 27 27

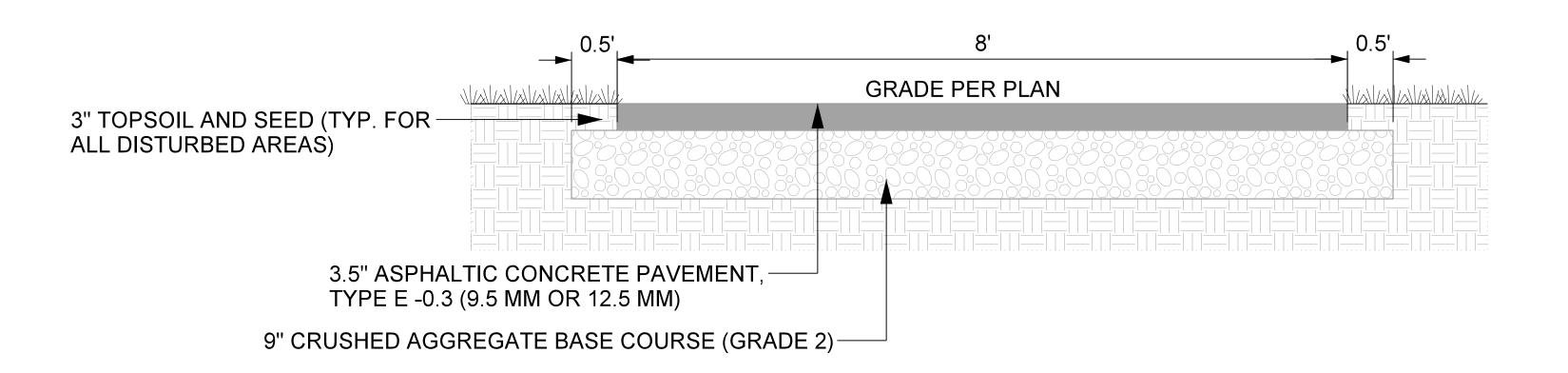
- '- ABBREVIATIONS: AE = APRON ENDWALL; RCP = REINFORCED CONCRETE PIPE; HERCP = HORIZONTAL ELLIPTICAL REINFORCED CONCRETE PIPE; DNA = DOES NOT APPLY; SAS = SEWER ACCESS STRUCTURE; LP = LOW POINT INLET STRUCTURE; FP = FIELD POURED STRUCTURE; TR = TOP OF CONCRETE ROOF; NCM = NO CROWN MATCH FOR PIPES
- APPROXIMATE DISCHARGE E.I. GIVEN, ADJUST E.I. AND PIPE SLOPE IN THE FIELD.

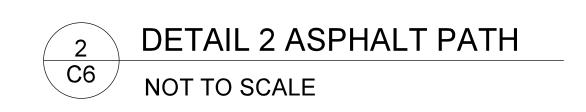
STANDARD NOTES:

- '- TOP OF CASTING GRADE GIVEN IS THE TOP OF CURB FOR INLET STRUCTURES AND THE FLOWLINE OF THE CLOSED CASTING FOR SAS'S.
- '- TOP OF CONCRETE ROOF (TR) IS 1.25' BELOW TOP OF CASTING UNLESS OTHERWISE NOTED.
- '- ALL REINFORCED CONCRETE PIPES TO BE CLASS III UNLESS OTHERWISE NOTED.
- '- SURVEYOR TO CONFIRM THAT ALL INLET STATION / OFFSETS LINE UP WITH PROPOSED CURB AND GUTTER.
- ALL STRUCTURES CALLED OUT AS FIELD POURED SHALL BE FIELD POURED. ALL OTHER STRUCTURES (NOT INDICATED AS FIELD POURED) SHALL BE SUBMITTED TO CITY ENGINEERING FOR APPROVAL IF PRECAST STRUCTURES ARE PREFERRED. CONTACT PHIL GAEBLER OF CITY ENGINEERING AT (608) 266-4059 FOR PRECAST APPROVALS, OR FAX SHOP DRAWINGS TO (608)264-9275.









NOTES

- 1.) GRADES PER PLAN.
- 2.) THE CONTRACTOR SHALL BE
 RESPONSIBLE FOR REPAIRING ANY
 EXISTING UTILITIES, STRUCTURES,
 SIDEWALK, CURB, LAWN, PAVEMENT,
 ETC. DAMAGED THROUGH
 CONSTRUCTION ACTIVITIES AT THEIR
 OWN EXPENSE. REPAIRS MUST BE
 MADE IN ACCORDANCE WITH THE CITY
 OF MADISON STANDARD
 SPECIFICATIONS FOR PUBLIC WORKS
 CONSTRUCTION.
- 3.) ALL WORK SHALL BE CONSTRUCTED IN ACCORDANCE WITH THE CITY OF MADISON STANDARD SPECIFICATIONS FOR PUBLIC WORKS CONSTRUCTION AND SPECIAL PROVISIONS.

City of Madison Department of Public Works PARKS DIVISION

City-County Building, Suite 104 210 Martin Luther King, Jr. Blvd. PO Box 2987 Madison, WI 53701-2987



PROJECT:

ESTHER BEACH
PARK SHELTER

ESTHER BEACH PARK 2802 WAUNONA WAY MADISON, WI 53713

Although every effort has been made in preparing these plans and checking them for accuracy, the contractor and subcontractors must check all details and dimensions of their trade and be responsible for the same.

ITEM DATE

Drawn by: SL 04-15-2016

Advertised by: JZ 07-15-2016

SHEET TITLE:

DETAILS

SHEET NUMBER:

C6.0